

Anchored Power Sleeper LP

Rev A Rev B

Date:

By: RR For:

Date: 11-28-23

Coverage: 8.0 SF Per Sleeper Requires:

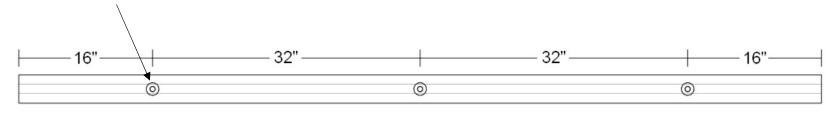
- 1 ea 1" x 3-3/8" x 8' Sleeper

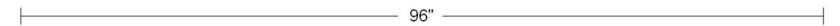
8 ea 12mm x 1" x 4" ECO pads

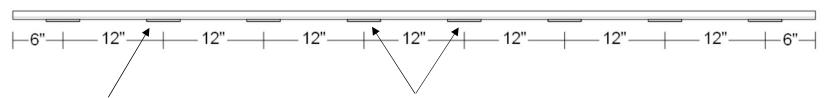
3 ea 2-1/2" Anchor / Bushing / Washer

Manufactured from nominal 1" APA rated plywood

Counterbored anchor pockets







Pad requires slight adjustment to offset from anchor hole

ECO pads spaced 6" in from each end and 12" on center

